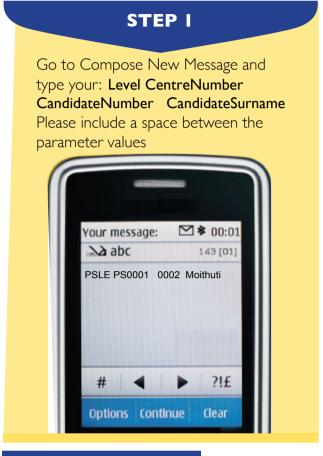
ACCESS YOUR PSLE RESULTS VIA MOBILE PHONE

* THE FLIGHTING OF THIS ADVERTORIAL DOES NOT IMPLY THAT PSLE RESULTS HAVE BEEN RELEASED. THE RELEASE OF PSLE RESULTS WILL BE COMMUNICATED THROUGH PRESS RELEASES AND OTHER MEDIA PLATFORMS ONCE AVAILABLE FOR ACCESS BY CANDIDATES.

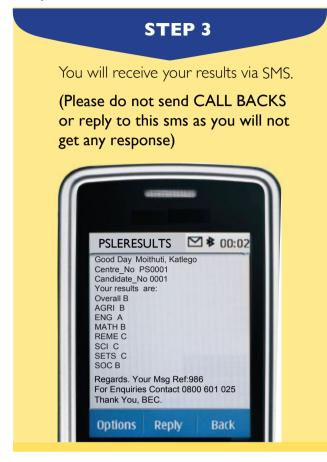


To access your Primary School Leaving Examinations (PSLE) results via mobile Please follow instructions below to send an SMS;

The candidate must enter the following parameters in the stipulated sequence







PLEASE NOTE

- Centre number should be **6 characters** i.e PS followed by the four numeric characters
- Candidate number should be four numeric characters.
- The surname is not cAsE sensitive.
- After sending your enquiry please allow a few minutes to receive a response. The Response may be delayed due to congested lines.
- Access of results through SMS platform is valid for 7 days from the official publishing date.

the syllabus or the qualification.


I. U denotes that a candidate failed to meet minimum requirements for grade E. 2. X denotes that a candidate failed to meet the requirements for the award of

ACCESS YOUR PSLE RESULTS THROUGH THE WEBSITE

1. Open the web browser (Internet Explorer or Mozilla Firefox or Google Chrome) and type www.bec.co.bw to open the Botswana Examinations Council website.



2. Click on the "Results" tab on the navigation bar. (The navigator bar is the blue bar that starts with the "home" tab, and also has the "About BEC" tab, "Qualifications" tab, etc"



3. Click "My Results" on the gold navigation bar that pops up.

You are here: Home

My Results

Here you can find your examination results dating as far back as 2009. Make sure to fill in all the fields.

4. Examination •

PSLE \$

In the "Examination" drop down combo box, select the Examination (in this case select **PSLE**)

5. Year

The year in which the examination occured.

In the "Year" textbox type the year (In this case type 2018)

6. Centre

The centre number

PS0001

In the "Centre Number" textbox type your school's Centre Number.

The centre number should be 6 characters beginning with the letters "PS". For example, if your school's centre number is 0002, type PS0002 if your schools centre number is 0024, type PS0024.

7. Candidate Number

The student's candidate number

0001

In the "Candidate Number" textbox type your Candidate Number. The system accepts a candidate number with leading zeros and without leading zeros. For example, if your candidate number is 0008, you may type 0008 or 008 or 08 or 8 and the system will accept them all.

8. Candidate Surname

The student's Surname

In the "Surname" text box type your Surname. The Surname is not Case Sensitive.

9. Show results

Click the "Show Results" button. This should display your results indicating the Exam cycle, Year, Centre/School subjects and overall grade.

Exam: PSLE	Year 2018	Cent THUT	er: O PRIMARY SCHOOL
Candidate: MOITHUTI KATLEGO			
Overall Grade B			
Setswana			С
English			Α
Mathematics			В
Science			С
Social Studies			В
Agriculture			В
Religious and Moral			С

Note:

- The data entry formats for the Website and the SMS are different
- Ensure that both your school's centre number and Candidate number are correct.
- Candidates should ensure that their entire subjects are included in the response.
- Only the subjects they have been assessed on are included in the response.
- Results can be queried within 6 weeks of their release.

DISCLAIMER

SMS transmission cannot be guaranteed to be secure or error-free as information could be intercepted, corrupted, lost, destroyed, arrive late or arrive incomplete. BEC therefore accepts no liability for the content of the SMS messages, or for the consequences of any actions taken on the basis of the information provided, unless that information is subsequently

For Enquiries Contact: 0800 601 025



